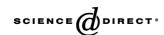


Available online at www.sciencedirect.com



Pharmacology & Therapeutics

Pharmacology & Therapeutics xx (2005) xxx - xxx

www.elsevier.com/locate/pharmthera

Associate editor: K.A. Neve

# Serotonin a la carte: Supplementation with the serotonin precursor 5-hydroxytryptophan

Erick H. Turner<sup>a,c,d,\*</sup>, Jennifer M. Loftis<sup>a,b,c</sup>, Aaron D. Blackwell<sup>a,b,e</sup>

<sup>a</sup>Mood Disorders Center, Portland VA Medical Center, Portland, OR, United States

<sup>b</sup>Northwest Hepatitis C Resource Center, Portland VA Medical Center, Portland, OR, United States <sup>c</sup>Department of Psychiatry, Oregon Health and Science University (OHSU), Portland, OR, United States <sup>d</sup>Department of Pharmacology and Physiology, OHSU, United States

<sup>e</sup>Department of Anthropology, University of Oregon, Eugene, OR, United States

#### Abstract

This paper reviews the preclinical and clinical evidence regarding the use of the dietary supplement 5-hydroxytryptophan (5-HTP) for the treatment of depression. In the absence of supplementation with exogenous 5-HTP, the amount of endogenous 5-HTP available for serotonin synthesis depends on the availability of tryptophan and on the activity of various enzymes, especially tryptophan hydroxylase, indoleamine 2,3-dioxygenase, and tryptophan 2,3-dioxygenase (TDO). Factors affecting each of these are reviewed. The amount of 5-HTP reaching the central nervous system (CNS) is affected by the extent to which 5-HTP is converted to serotonin in the periphery. This conversion is controlled by the enzyme amino acid decarboxylase, which, in the periphery, can be blocked by peripheral decarboxylase inhibitors (PDIs) such as carbidopa. Preclinical and clinical evidence for the efficacy of 5-HTP for depression is reviewed, with emphasis on double-blind, placebo-controlled (DB-PC) trials. Safety issues with 5-HTP are also reviewed, with emphasis on eosinophilia myalgia syndrome (EMS) and serotonin syndrome.

© 2005 Published by Elsevier Inc.

Keywords: Serotonin; Antidepressants; 5-HTP; Tryptophan; Depression; Selective serotonin re-uptake inhibitor

*Abbreviations:* 5-HIAA, 5-hydroxyindole acetic acid; 5-HTP, L-5-hydroxytryptophan; AADC, aromatic L-amino acid decarboxylase; BH<sub>4</sub>, L-erythrotetrahydrobiopterin; BID, twice per day; CNS, central nervous system; EMS, eosinophilia myalgia syndrome; FDA, Food and Drug Administration; HAM-D, Hamilton Depression Rating scale; HPLC, high-performance liquid chromatography; IDO, indolamine 2,3-dioxygenase; IFN, interferon; IL, interleukin; MAOI, monoamine oxidase inhibitor; PDI, peripheral decarboxylase inhibitor; PET, positron emission tomography; QID, 4 times per day; SNP, singlenucleotide polymorphism; SSRI, selective serotonin re-uptake inhibitor; TCA, tricyclic antidepressant; TDO, tryptophan 2,3-dioxygenase; TID, 3 times per day; TNF, tumor necrosis factor; TPH1 and TPH2, tryptophan hydroxylase genes.

#### Contents

1.	Introduction	0
2.	Rationale for use of 5-hydroxytryptophan in depression	0
	2.1. Serotonin hypothesis of depression	0
	2.1.1. Factors affecting 5-hydroxytryptophan availability for serotonin synthesis	0
3.	Evidence for antidepressant efficacy of 5-hydroxytryptophan	0
	3.1. Preclinical evidence for efficacy of 5-hydroxytryptophan	0
	3.2. Clinical evidence for antidepressant efficacy of 5-hydroxytryptophan	0

<sup>\*</sup> Corresponding author. Portland VA Medical Center (P3MHDC), 3710 SW US Veteran's Hospital Road, Portland, OR 97239, United States. Tel.: +503 220 8262x56176; fax: +801 730 7904.

E-mail address: Erick.turner@med.va.gov (E.H. Turner).

<sup>0163-7258/\$ -</sup> see front matter  ${\ensuremath{\mathbb C}}$  2005 Published by Elsevier Inc. doi:10.1016/j.pharmthera.2005.06.004

E.H. Turner et al. / Pharmacology & Therapeutics xx (2005) xxx-xxx

	-	.2.2.	
Pı	actical	cons	siderations for using 5-hydroxytryptophan
4.	1. B	rain i	imaging
4.	2. D	osage	e in previous human studies
	4	.2.1.	Pharmacokinetic considerations
	4	.2.2.	Coadministration of carbidopa
4.	3. C	omm	nercial availability of 5-hydroxytryptophan
4.			issues regarding 5-hydroxytryptophan
		.4.1.	
	4	.4.2.	Eosinophilia myalgia syndrome
	4	.4.3.	Serotonin syndrome
Fı	iture d	irectio	ions
kno	wledgn	nent	

### 1. Introduction

The synthesis of serotonin from tryptophan proceeds via the intermediary L-5-hydroxytryptophan (5-HTP; Fig. 1). The purpose of this paper is to review the preclinical and clinical evidence for the use of the dietary supplement 5-HTP in the treatment of depression.

5-HTP is an aromatic amino acid naturally produced by the body from the essential amino acid L-tryptophan. Produced commercially by extraction from the seeds of the African plant Griffonia simplicifolia, 5-HTP has been used clinically for over 30 years. In addition to depression, the therapeutic administration of 5-HTP has been shown to be effective in treating a wide variety of conditions, including fibromyaligia, insomnia, binge eating associated with obesity, cerebellar ataxia, and chronic headaches (reviewed by Birdsall, 1998). 5-HTP easily crosses the blood-brain barrier and effectively increases central nervous system (CNS) synthesis of serotonin (Birdsall, 1998). Supplementation with 5-HTP is hypothesized to normalize serotonin synthesis, which is putatively related to its antidepressant properties (see Section 2.1). However, most of the studies involving the use of 5-HTP for depression were conducted 20 or more years ago. At that time, there was a high level of interest in the serotonin hypothesis of depression. In December of 1987, the first selective

serotonin re-uptake inhibitor (SSRI)-fluoxetine (Prozac)was approved in the United States. Other SSRIs quickly followed. This new class of antidepressants became widely prescribed, as they were found to be both generally effective and safe. It is possible that this series of events led to a loss of interest in 5-HTP.

### 2. Rationale for use of 5-hydroxytryptophan in depression

#### 2.1. Serotonin hypothesis of depression

The serotonin hypothesis of major depression has been formulated in several different ways. One version of this hypothesis is that a deficit in serotonergic activity is related to the etiology of depression. Based on this hypothesis, the goal of antidepressant treatment is to increase synaptic serotonin levels. Serotonin re-uptake inhibitors increase synaptic serotonin levels by inhibiting re-uptake. However, many, if not most, antidepressants have serotonin re-uptake inhibition as part of their mechanisms—not just SSRIs. Many tricyclic antidepressants (TCAs) are nonselective serotonin re-uptake inhibitors (Richelson, 1994). Monoamine oxidase inhibitors (MAOIs), another type of antidepressant medication,

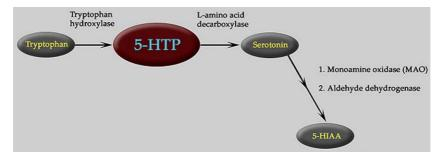


Fig. 1. Flow chart illustrating the biosynthesis and metabolism of 5-HTP. The enzymes involved in the process are shown to the right of the arrows. Abbreviations: 5-HTP: L-5-hydroxytryptophan; 5-HIAA: 5-hydroxyindoleacetic acid.

3

increase synaptic serotonin by decreasing the catabolism of serotonin (Fig. 1).

### 2.1.1. Factors affecting

#### 5-hydroxytryptophan availability for serotonin synthesis

The amount of synaptic serotonin can also be affected by the availability of substrate for serotonin synthesis. Although other neurotransmitters, notably catecholamines, are involved in mood regulation, the studies reviewed in this section suggest that normal mood depends in large part on normal serotonin stores.

2.1.1.1. Tryptophan. Tryptophan is the amino acid precursor to 5-HTP and serotonin (Fig. 1). There are several reports that plasma tryptophan is significantly lower in patients with major depression than in normal controls or in patients with only minor symptoms of depression (Coppen et al., 1973; Cowen et al., 1989). Furthermore, administration of tryptophan has been used as an antidepressant (reviewed by Shaw et al., 2002).

Tryptophan depletion is a widely used paradigm to study the role of the serotonergic system in the pathophysiology and treatment of depression (Neumeister, 2003). The administration of a tryptophan-free mixture of essential amino acids produces a significant decrease in plasma tryptophan, associated with a decrease in brain tryptophan, brain serotonin, and 5-hydroxyindole acetic acid (5-HIAA) levels in rats (Gessa et al., 1974). In humans, several studies have shown that reducing serotonin synthesis (by depriving the brain of tryptophan) can induce depression within hours (Neumeister et al., 1998; Delgado et al., 1990; Lam et al., 1996). Similarly, after oral administration of an amino acid mixture without tryptophan, significant decreases of plasma tryptophan and cerebrospinal fluid levels of 5-HIAA have been reported (Young et al., 1985; Williams et al., 1999). It has also been shown that increases in brain tryptophan concentration raise serotonin release (Carboni et al., 1989). Taken together, these data suggest that the concentration of 5-HTP and serotonin depend upon the availability of its precursor tryptophan.

2.1.1.2. Tryptophan 2,3-dioxygenase/Indolamine 2,3-dioxygenase. Tryptophan availability and, therefore, 5-HTP and serotonin synthesis are also influenced by the enzymes indolamine 2,3-dioxygenase (IDO) and tryptophan 2,3dioxygenase (TDO; Fig. 2). IDO is the first enzyme in the kynurenine pathway, which degrades and converts tryptophan to kynurenine; it is found in various tissues such as lung, brain, and placenta (Sun, 1989; Saito et al., 1991; Heyes et al., 1992). TDO is a cytosolic enzyme analogous to IDO, with the exception that TDO is believed to be specific to the liver; TDO also plays a critical role in the regulation of circulating levels of tryptophan (Smith & Pogson, 1980).

Stimulation of these enzymes by proinflammatory cytokines, in particular interferon- $\gamma$  (IFN- $\gamma$ ), enhances the catabolism of tryptophan, making less tryptophan available for conversion to 5-HTP and serotonin (Taylor & Feng, 1991; Myint & Kim, 2003). Corticoids have also been shown to induce TDO activity (Salter & Pogson, 1985), which is important given that a number of patients with depression have elevated cortisol levels (Porter et al., 2004). 680C91 and 709W92 are competitive inhibitors of TDO ( $K_i$ =42±3 and 40±2 nM, respectively; Salter et al., 1995). Using these novel compounds, the authors found that TDO inhibition increased CSF serotonin levels in rats (Salter et al., 1995). These findings suggest an important role for TDO and IDO in the regulation of 5-HTP and serotonin synthesis.

2.1.1.2.1. Tryptophan's effect on tryptophan 2,3-dioxygenase and indolamine 2,3-dioxygenase. Tryptophan can also regulate its own catabolism via the induction of TDO or IDO. At supraphysiologic concentrations, tryptophan increases the activity of TDO 5- to 6-fold in rat hepatocytes (Smith & Pogson, 1980). Thus, increased dietary intake of tryptophan may not ultimately lead to increased 5-HTP and serotonin levels.

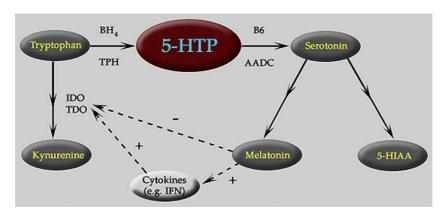


Fig. 2. Biochemical regulation of 5-HTP. The enzymes and cofactors involved in the reactions are listed next to the bold black arrows. Based on literature reviewed in the text, the dashed arrows and the plus and minus signs indicate increases or decreases in the metabolites shown. Abbreviations: AADC: aromatic L-amino acid decarboxylase; B6: pyridoxine; BH<sub>4</sub>: L-*erythro*-tetrahydrobiopterin; 5-HIAA: 5-hydroxyindoleacetic acid; 5-HTP: L-5-hydroxytryptophan; IDO: indolamine 2,3-dioxygenase; IFN: interferon; TDO: tryptophan 2,3-dioxygenase; TPH: tryptophan hydroxylase.

4

# **ARTICLE IN PRESS**

E.H. Turner et al. / Pharmacology & Therapeutics xx (2005) xxx-xxx

### 2.1.1.2.2. Cytokines and indolamine 2,3-dioxygenase.

There is evidence that the induction of cytokines, a family of proteins that mediate and regulate immunity, inflammation, and hemopoiesis, can modulate the availability of 5-HTP (Fig. 2). Proinflammatory cytokines such as tumor necrosis factor- $\alpha$  (TNF- $\alpha$ ), interleukin (IL)-1, IL-2, and IFN- $\gamma$  affect serotonin metabolism by stimulating or enhancing the stimulation of IDO, which leads to a peripheral depletion of tryptophan, which, in turn, leads to depletion of 5-HTP and serotonin (Carlin et al., 1989; Babcock & Carlin, 2000; Fig. 2). In particular, exogenous administration of IFN- $\alpha$ has been shown to cause depression in some patients (Musselman et al., 2001; Hauser et al., 2002; Loftis & Hauser, 2004). This IFN-induced depression has been attributed to the activation of the cytokine network (i.e., IFN- $\gamma$ ) and IDO, resulting in perturbations of the serotonergic system (Menkes & MacDonald, 2000; Bonaccorso et al., 2002; Capuron et al., 2003; Turner & Blackwell, 2005). In agreement with these findings, IFN- $\alpha$  treatment increases the kynurenine-to-tryptophan ratio, which estimates the activity of IDO, suggesting potentiated 5-HTP and serotonin catabolism (Bonaccorso et al., 2002). Thus, IFN- $\alpha$  may induce depression by a serotonergic-related mechanism (Schaefer et al., 2003; Wichers & Maes, 2004). To the extent that this is the mechanism for IFN-induced depression, it should be treatable with exogenous 5-HTP (Menkes & MacDonald, 2000; Turner & Blackwell, 2005).

2.1.1.2.3. Melatonin and tryptophan 2,3-dioxygenase. Melatonin, a hormone synthesized from serotonin in the pineal gland, can competitively inhibit TDO (Walsh et al., 1994; Walsh & Daya, 1997). Furthermore, the administration of melatonin to mice results in the up-regulation of the gene expression of TNF- $\alpha$  in peritoneal exudate cells and the up-regulation of gene expression of IL-1 $\beta$ , TNF- $\alpha$ , and IFN- $\gamma$  in splenocytes (Liu et al., 2001), suggesting that melatonin contributes to the induction of proinflammatory cytokines, which may regulate the catabolism of tryptophan and ultimately the biosynthesis of 5-HTP and serotonin (Fig. 2).

2.1.1.3. Tryptophan hydroxylase. L-Tryptophan-5-monooxygenase, more commonly termed tryptophan hydroxylase, is the rate-limiting enzyme in neuronal serotonin synthesis (Kuhar et al., 1999). Tryptophan hydroxylase can be inhibited by numerous factors, including stress, insulin resistance, pyridoxine (vitamin B6) deficiency, insufficient magnesium, and high dosages of tryptophan (Green et al., 1980; Krieger, 1981; Maes et al., 1990). In addition, these same factors can increase the conversion of tryptophan to kynurenine, making tryptophan unavailable for 5-HTP and serotonin production (Birdsall, 1998).

Tryptophan hydroxylase requires the cofactor L-*erythro*tetrahydrobiopterin (BH<sub>4</sub>). Mice treated with 2,4-diamino-6hydroxypyrimidine (DAHP), an inhibitor of BH<sub>4</sub> synthesis, have decreased serotonin levels in certain organs in the periphery, but not in the brain (Kobayashi et al., 1991). Recently, there have been a number of reports regarding the association of genetic polymorphisms in the tryptophan hydroxylase genes (TPH1 and TPH2) with the serotonergic system (Arango et al., 2003; Harvey et al., 2004). TPH1 is mainly expressed in the periphery (Walther et al., 2003), while TPH2 is preferentially expressed in the brain (Zhang et al., 2004). Zhang et al. (2004) described a functional single-nucleotide polymorphism (SNP) in mouse TPH2 which leads to decreased serotonin levels in PC12 cells (a cell line commonly used as a neuronal cellular model). In a subsequent paper, these investigators reported the identification of a functional SNP in human TPH2 (hTPH2), which results in  $\sim 80\%$  loss of function in serotonin production when hTPH2 is expressed in PC12 cells (Zhang et al., 2005).

The tryptophan hydroxylase genes, TPH1 and TPH2, have been tested in a series of association studies for their role in mood disorders and psychiatric symptoms. Zhang et al. (2005) found an increased frequency of the hTPH2 SNP among depressed patients compared with nondepressed controls. This is in agreement with Zill et al. (2004), who report a significant association with one of the SNPs in the TPH2 gene and major depression. A recent review indicates that alterations in these genes may be related to suicidal behavior (Preisig et al., 2005). Collectively, these findings support a critical role for tryptophan hydroxylase in the regulation of 5-HTP synthesis and mood.

2.1.1.4. L-Amino acid decarboxylase. 5-HTP is converted to serotonin by the enzyme aromatic L-amino acid decarboxylase (AADC), an enzyme that catalyzes the decarboxylation of a variety of aromatic L-amino acids; it converts L-3,4-dihydroxyphenylalanine (L-DOPA) to dopamine and 5-HTP to serotonin (Boadle-Biber, 1993). This enzyme acts both in the periphery and in the CNS, meaning that ingested 5-HTP can be converted into serotonin in the periphery of the body. Such peripheral serotonin cannot influence CNS serotonin levels because serotonin is unable to cross the blood-brain barrier. Additionally, it depletes substrate levels, resulting in little 5-HTP reaching the brain. Administration of decarboxylase inhibitors such as carbidopa blocks this peripheral conversion (see Section 4.2.2, "Coadministration of carbidopa").

Pyridoxine (vitamin B6) is a cofactor for AADC that has also been shown to regulate the levels of 5-HTP (Calderon-Guzman et al., 2004). In patients with AADC deficiency, 1 of the main goals for the management of the condition is to potentiate monoaminergic transmission. In a paper describing the treatment and outcomes of patients with AADC deficiency, all patients received pyridoxine supplementation; however, direct clinical benefit was not reported (Swoboda et al., 2003). Nevertheless, supplemental intake of pyridoxine has been suggested to improve mood (reviewed by Ellis & Pamplin, 1999, and McCarty, 2000). A recent study found that low plasma levels of pyridoxal phosphate (the phosphate derivative of pyridoxine) were significantly associated with depression rating scale scores, suggesting that low pyridoxine levels may be related to symptoms of depression (Hvas et al., 2004).

# **3.** Evidence for antidepressant efficacy of 5-hydroxytryptophan

# 3.1. Preclinical evidence for efficacy of 5-hydroxytryptophan

5-HTP is commonly given to rats or mice to test the SSRI potency of putative antidepressants (O'Neil & Moore, 2003). This simple in vivo test measures the potency of a compound in potentiating the serotonin syndrome induced by the administration of 5-HTP (Grahame-Smith, 1971). The behavioral and physiological features of this syndrome include hypolocomotion, head twitch, forepaw treading, tremors, hindlimb abduction, flat body posture or hunched back, cyanosis, and hyperthermia. In rodents, 5-HTP induces a serotonin syndrome at dosages of 100-200 mg/ kg (Casal et al., 2000; Nisijima et al., 2000, 2001; see Section 4.4.3 for more on serotonin syndrome). This 5-HTP-induced syndrome is potentiated by SSRIs. Consequently, putative antidepressants can be tested for their degree of potentiation of the 5-HTP-induced syndrome. This test has been shown to have predictive validity for antidepressant action. In particular, it predicts the ability of the compound to inhibit serotonin re-uptake and the compound's efficacy as an antidepressant.

Although 5-HTP has not been directly investigated as an "antidepressant" compound in rodents, 5-HTP has been used to manipulate serotonin levels in rats. Behavioral studies show that 5-HTP administration reverses the increases in avoidance responding induced by sleep deprivation and serotonin depletion in rats (Tenen, 1967; Tanaka et al., 1972; Smith & Kennedy, 2003). Taken together, these findings indicate that 5-HTP attenuates the hyperalgesia induced by sleep deprivation, thus suggesting that the administration of 5-HTP restores serotonin levels in rats.

# 3.2. Clinical evidence for antidepressant efficacy of 5-hydroxytryptophan

### 3.2.1. Study designs used

Definitive, large-scale studies of efficacy and safety have not been conducted for 5-HTP. In conducting our own review of the literature, we were able to identify 27 studies that evaluated the efficacy of 5-HTP for depression (total N=990). Because these studies were heterogeneous in terms of design, duration, and dose, meta-analysis is not feasible. We therefore employed a descriptive approach, broadly categorizing these studies according to design.

Eleven of these studies were double-blind, placebocontrolled (DB-PC) studies (Table 1). Among the 11 DB-PC studies, the authors reported that 5-HTP was superior to placebo in 7 of them. However, the sample sizes in all these studies were quite small, and only 5 of these studies were able to show statistical significance. Of these, 1 was a monotherapy relapse prevention study (van Praag & de Haan, 1981), 3 were augmentation studies (Alino et al., 1976; Nardini et al., 1983; Quadbeck et al., 1984), and 1 tested a 5-HTP/dopamine agonist combination against placebo, rather than 5-HTP alone (Rousseau, 1987).

A number of open-label studies have also been done, although given the study design, these results are largely uninterpretable (Table 2). Investigators have also done at least 5 active comparator studies (Table 3). Two of these studies failed to show any difference between 5-HTP and the comparator, imipramine (Angst et al., 1977), or fluvoxamine (Poldinger et al., 1991), while 2 determined that 5-HTP was less effective than tranylcypromine for treatmentresistant depression (Nolen et al., 1985, 1988). One compared 5-HTP alone versus 5-HTP and a peripheral decarboxylase inhibitor (PDI), with neither group showing much improvement (Brodie et al., 1973).

### 3.2.2. Strength of efficacy data

Overall, it is difficult to draw any definitive conclusions regarding the efficacy of 5-HTP for depression, given the limitations described earlier (Section 3.2.1, "Study designs used"). Only a few studies, most of them augmentation studies, were of sufficient quality to show statistical superiority to placebo. Alino et al. (1976) conducted a small double-blind, placebo-controlled trial comparing nialamide and 5-HTP with nialamide and placebo. This study involved 30 psychiatric inpatients diagnosed with "endogenous" depression. After 15 days, the group exposed to the combination with 5-HTP had a mean Hamilton Depression Rating scale (HAM-D) reduction of 58% versus 39% for the nialamide and placebo group. Twelve of 14 were rated as definitely improved or in complete remission, compared with only 6 of 15 in the placebo group. Both results were significant. A similar augmentation study was conducted by Nardini et al. (1983). The combination of clomipramine and 5-HTP was compared against clomipramine and placebo in a 28-day trial. Of the 24 patients who completed the trial, 13 were given 5-HTP and 11 placebo. The 5-HTP group showed a 56% decrease in HAM-D, while the placebo group mean HAM-D decreased by 41%. Quadbeck et al. (1984) compared 3 groups of 8 patients, 1 receiving tryptophan, another trypophan and 5-HTP, and the last group, low-dose nomifensine. In this study, the group given 5-HTP and tryptophan showed the greatest improvement, with a mean HAM-D decrease of 61% versus 38% for tryptophan alone and 27% for low-dose nomifensine.

Three monotherapy studies showed statistical superiority of 5-HTP over placebo. van Praag et al. (1972) treated 10 patients in a double-blind comparison; 5 patients in the 5-HTP group showed a mean decrease in HAM-D of 35% versus a 6% increase for the placebo group. The difference

## Table 1 Double-blind, placebo-controlled trials of 5-HTP for depression

Author/year	Ν	Patients	Design	Dose	Dose	Duration (days)	Results	by drug group	5-HTP better	Statistically
				(mg/day)	schedule		5-HTP	Placebo	than placebo?	significant?
Alino et al., 1976 (a.k.a. Lopez-Ibor)	30	Unipolar	5-HTP vs. placebo Augmentation of nialamide (MAOI)	50-300	BID	15-20	12/14 Markedly improved 58% Reduction in HAM-D after 15 days	6/15 Markedly improved 39% Reduction in HAM-D	Yes	Yes
Barlet & Pailard, 1973	25 in 5-HTP group	Unipolar	5-HTP vs. placebo	200 - 800	?	10-240	19 of 25 improved	Placebo rate not known	?	?
Mendlewicz & Youdim, 1980	58	34: Bipolar 24: Unipolar	5-HTP and MAOI vs. 5-HTP vs. Placebo	300	?	32	5-HTP and MAOI better than placebo, 5-HTP alone not better	Same as 5-HTP	No	?
Nardini et al., 1983	26	Unipolar	5-HTP vs. placebo Augmentation of clomipramine	300	?	28	56% Reduction in HAM-D 7/13 Marked improvement (CGI) 0/13 Worsened	Clomipramine 41% Reduction HAM-D 4/11 Marked improvement (CGI) 2/11 Worsened	Yes	Yes
Rousseau, 1987	50	Elderly depressed	Dihydroergocristine (DA) and 5-HTP vs. placebo	200-300	BID-TID depending on dose	60	12% Reduction in HAM-D	1% Increase in HAM-D	Yes	Yes
van Praag et al., 1972	10	Severely depressed	5-HTP vs. placebo	200-3000	?	21	34% Reduction in HAM-D 3/5 Improved on 5- HTP	6% Increase in HAM-D 0/5 Improved on Placebo 2/5 Worse placebo	Yes	Trend (Fisher .08)
van Praag, 1979	20 in 5-HTP group	Unipolar and bipolar	5-HTP vs. clomipramine vs. placebo	200	?	21	11/20, 5-HTP group	Clomipramine equally effective Placebo rate not known	?	?
van Praag & de Haan, 1981	20	14: Unipolar 6: Bipolar	Crossover, relapse, prevention	200	?	2 years (1 year on 5-HTP)	6/20 had relapses Relapse rate 0.35/ patient Significantly less depressed over year	17/20 had relapses Relapse rate 1.2/patient	Yes	Yes
van Praag, 1984	15 in 5-HTP group	Unipolar and Bipolar	5-HTP vs. tryptophan vs. placebo	200	?	28	67% Reduction in HAM-D	30% Reduction in HAM-D placebo, 48% tryptophan	Yes	Yes
Quadbeck et al., 1984	24	Depressed	5-HTP and tryptophan vs. tryptophan vs. low-dose nomifensine	75-150	TID	21	5-HTP and trypto- phan combination 61% Reduction in HAM-D	Tryptophan 38% reduction Low-dose nomifensine	Yes	Yes
Zarcone et al., 1977	6	Treatment-resistant depression	5-HTP vs. placebo, non-random, crossover	500-3250	?	11-15 (5 days on5-HTP)	2/6 Decrease in depressive ratings on 5-HTP	27% Reduction Unclear due to crossover design	Unclear	No

Abbreviations: DB: double-blind; PC: placebo-controlled; ?: not reported/not available; DA: dopamine agonist.

E.H. Turner et al. / Pharmacology & Therapeutics xx (2005) xxx-xxx

E.H. Turner et al. / Pharmacology & Therapeutics xx (2005) xxx-xxx

Table 2	
Open-label trials of 5-HTP for depression	

	N	Patients	Notes	Dose (mg/day)	Dose schedule	Length (days)	Result
Fujiwara & Otsuki, 1973	20	Endogenous depression		50-200	?	7-28	10/20 Markedly improved
Kaneko et al., 1979	18	12: Unipolar; 3: bipolar; 3: first episode		150-300	?	10-28	10/18 Improved
Kline & Sacks, 1963	50	20: Classical depression; 30: schizoaffective	17 also taking MAOI	10–50 mg/ dose i.v.	Single dose	1	18/20 Typical depression marked improvement, 1 partial 7/30 Schizoaffective, marked 15/30 Partial
Kline et al., 1964	59	"Depressive element"	DB, 5-HTP vs. 5-HTP	100–200 i.v.	QID	1	11/31 marked; 6/31 partial;14/31 no change
Kline & Sacks, 1980	25	Depression resistant to MAOIs		100-300	?	"A few hours- A few days"	11/25 Marked 8/25 Partial
Matussek et al., 1974	23	21: Unipolar; 1: bipolar; 1: schizoaffective		300	TID	14	7/23 Good improvement or symptom-free
Nakajima et al., 1978	59	21: Bipolar; 17: unipolar; 9: presenile or senile; 4: neurotic; 7: other		150-300	?	21+	40 (67.8%) had favorable response (13 markedly)
Sano, 1972	107	Endogenous depression		50-300	?	7-35	74/107 Markedly improved
Takahashi et al., 1975	24	Unipolar depression		300	?	14	7/24 Markedly improved
van Hiele, 1980	99	44: Endogenous; 24: w/ endogenous features; 31: personal depression		50-600	Several small doses	Weeks-months	43 Complete recovery 8 Improved
Zmilacher et al., 1988	25	Depressed	5-HTP alone or with benserazide PDI	300	?	14	13/25 Very good or good improvement No difference between groups

Abbreviations: DB: double-blind; OL: open-label; PC: placebo-controlled; R: randomized; ?: not reported/not available; PDI: peripheral decarboxylase inhibitor.

was significant by independent *t* test (t=2.37, P=0.05). In a subsequent study, van Praag and de Haan (1981) studied relapse rates in a double-blind crossover trial and found that the 5-HTP-treated group had significantly fewer relapses. Table 4 summarizes the studies reviewed in which the efficacy of 5-HTP was at or near statistical significance.

Mendlewicz and Youdim (1980) reported the only study in which 5-HTP appears to have been clearly nonefficacious. They treated a combination of unipolar and bipolar patients with either 5-HTP alone, 5-HTP and a MAOI, or placebo. 5-HTP alone failed to show superiority to placebo, but the 5-HTP/MAOI combination was superior to placebo.

Together, these results suggest that 5-HTP may have at least limited efficacy in the treatment of depression because

there is replication of positive findings. However, there is always the possibility of Type I error. Additionally, only 2 of these studies examined 5-HTP as monotherapy, and it is entirely possible that 5-HTP may behave differently as an augmenting agent. Obviously, larger, better-controlled studies should be conducted to conclusively establish the effectiveness of 5-HTP.

One might question whether these positive studies should be "cancelled out" by the negative studies listed. However, it is common for antidepressant studies not to demonstrate superiority to placebo, even trials with large sample sizes (Stang et al., 2005). In 51 adequate and well-controlled trials submitted by pharmaceutical companies for U.S. regulatory approval, drugs eventually approved as antidepressants fail

	Ν	Patients	Design	Dose (mg/day)	Dose (mg/day) Dose schedule Length (days) 5-HTP result	Length (days)	5-HTP result	Active comparator	5-HTP beats comparator?	Statistically significant?
Angst	30	Endogenous	5-HTP vs.	200 - 1200	ż	20+	Performed equally,	Imipramine equally	Equal	No
et al., 1977		depression	imipramine, R, DB				number improved not reported	effective		
Brodie	7	6: Psychotic	5-HTP vs. 5-HTP	250 - 3250	ż	1 - 15	1 Improved, none	None improved	N/A	No
et al., 1973		depression; 1:	and PDI,				worsened			
		schizoaffective	Non-random							
Nolen	44	Treatment-resistant	OL, 5-HTP vs.	20 - 200	BID	28	0/17 Improved in	Tranylcypromine: 15/26 improved	No	Yes
et al., 1985		depression	tranylcypromine,				5-HTP group			
			crossover							
Nolen	47	Treatment-resistant	DB and OL,	20 - 200	BID	21	No improvement on	Tranylcypromine: 5/11 improved	No	No/Yes
et al., 1988		depression	crossover between				5-HTP	Nomifensine:		
			MAOI, tricyclic,					no improvement		
			and 5-HTP							
Poldinger	69	Unipolar	R,DB, 5-HTP vs.	300	DIT	42	27/34 improved (CGI)	Fluvoxamine	Equal	No
et al., 1991		Depression	fluvoxamine				61% reduction in HAM-D	23/29 Improved (CGI)		
								56% Reduction in HAM-D		

to demonstrate statistical superiority to placebo roughly half of the time (Khan et al., 2003). Antidepressant drug trials are said to suffer from a lack of assay sensitivity (Temple & Ellenberg, 2000).

Among the active-controlled studies shown in Table 3, there are 2 studies (Angst et al., 1977; Poldinger et al., 1991) in which 5-HTP appeared to perform equally to the active comparator. However, because these studies lacked placebo arms, their interpretation is problematic. Although 1 interpretation is that the active treatments were equally effective, it is also possible that these treatments were equally ineffective (Stang et al., 2005). This is especially true in studies of depression (Khan et al., 2003).

# 4. Practical considerations for using 5-hydroxytryptophan

### 4.1. Brain imaging

In the early 1990s, 5-HTP labeled with  $[^{11}C]$  became available for studies using positron emission tomography (PET) to assess serotonin-related metabolic activity in the brain (Hartvig et al., 1992; Reibring et al., 1992). In addition to studying serotonin synthesis, [<sup>11</sup>C]5-HTP has also been used to identify and detect neuroendocrine tumors. A recent review found that [<sup>11</sup>C]5-HTP PET was better than computed tomography and somatostatin receptor scintigraphy for tumor visualization, and [<sup>11</sup>C]5-HTP PET was also suggested as a possible tool for tumor therapy monitoring (Sundin et al., 2004). Another potential use for 5-HTP in brain imaging research is fluorine tagged 5-HTP for use with magnetic resonance studies. Dingman et al. (2004a) created this new compound as a probe for investigating neural development in chicks. Importantly, the authors found that administration of the fluorine tagged 5-HTP during development did not impair performance on a Tmaze behavioral task (Dingman et al., 2004b).

More commonly, 5-HTP is used as a treatment or augmentation strategy to improve affective functioning. The practical considerations regarding this clinical use are discussed in the following Sections (4.2-4.4).

### 4.2. Dosage in previous human studies

While serotonin stores cannot be directly influenced, 5-HTP can be. It can be taken as a dietary supplement and is well absorbed from an oral dose, with about 70% ending up in the bloodstream (Magnussen & Nielsen-Kudsk, 1980; Magnussen et al., 1981). However, review of the literature reveals a lack of data on dosage and usage considerations.

The doses used in the studies listed in Tables 1 Tables 2 Tables 3 Tables 4 ranged from 20 to 3250 mg/day, with the majority administering 5-HTP at doses between 200 and 300 mg/day, regardless of whether carbidopa or another medication was coadministered. Among the published studies of

Table 3

E.H. Turner et al. / Pharmacology & Therapeutics xx (2005) xxx-xxx

#### E.H. Turner et al. / Pharmacology & Therapeutics xx (2005) xxx-xxx

Author/year	Drug being		HAM-D %	decrease		Number improve	d
	augmented	5-HTP (%)	PBO (%)	P value	5-HTP	РВО	P value (Fisher exact
Alino et al., 1976	Nialamide (MAOI)	58	39	<.05 (t test)	12/14	6/15	.013
Nardini et al., 1983	Clomipramine (nSRI)	56	41	.05 (Mann-Whitney)	7/13	4/11	.23 (ns)
Quadbeck et al., 1984	Tryptophan	61	38	<.05 (ANCOVA)	Not reported	Not reported	Not reported
van Praag, 1984	None (monotherpay)	67	30	Significant ( <i>P</i> value not reported)	Not reported	Not reported	Not reported
van Praag et al., 1972	None (monotherapy)	34	6 (increase)	.095 (trend; Mann – Whitney) .05 (independent samples <i>t</i> test)	3/5	0/5	.08 (trend)
	Design	Relapse rates	5				
		Nu	mber of relap	ses per patient	Num	ber of relapsed p	atients
		5-HTP	РВО	Р	5-HTP	РВО	Р
van Praag & de Haan, 1981	Relapse prevention; crossover, 1 year per tx	0.35	1.2	<.01 (McNemar) <.001 (sign test)	6/20	17/20	.0005

Abbreviations: HAM-D: Hamilton Depression Rating Scale; PBO: placebo; MAOI: monoamine oxidase inhibitor; nSRI: nonselective serotonin re-uptake inhibitor; DA: dopamine; tx: treatment; ?: not reported.

5-HTP for depression, many did not report the dosing schedule. Of the studies that did report a dosing schedule, 3 used a twice-per-day (BID) schedule (Alino et al., 1976; Nolen et al., 1985, 1988), 4 used a 3-times-per-day (TID) schedule (1 began with a BID schedule, then went to a TID schedule as dose was increased; Matussek et al., 1974; Quadbeck et al., 1984; Rousseau, 1987; Poldinger et al., 1991), and 1 used a 4times-per-day (QID) schedule (Kline et al., 1964). Perhaps coincidentally, those that used TID dosing appeared to have better efficacy results. The recommended dosing frequency was TID in a recent review article (Birdsall, 1998).

Subset of studies with 5-HTP superior to placebo at or near 0.05 level of significance

#### 4.2.1. Pharmacokinetic considerations

Table 4

The half-life of 5-HTP is relatively short  $(4.3\pm2.8 \text{ hr};$ Westenberg et al., 1982), and its time to maximal concentration is 1–2 hr (Magnussen & Van Woert, 1982). With less frequent dosing, plasma levels tend to have higher peaks and lower troughs. Two studies have found that the incidence of nausea due to 5-HTP is decreased when smaller doses are used (van Hiele, 1980; Magnussen & Van Woert, 1982), suggesting that the rate of adverse events may be dose proportional. Compared with BID dosing, for any given total daily dose, TID dosing should tend to reduce the risk of adverse events. It is especially important to minimize the risk of serotonin syndrome if 5-HTP is to be coadministered with SSRIs or other serotonergic antidepressants (see Section 4.4.3, "Serotonin syndrome").

#### 4.2.2. Coadministration of carbidopa

The conversion of 5-HTP to serotonin is regulated by the enzyme aromatic L-amino acid decarboxylase (Boadle-Biber, 1993), the same enzyme that regulates the conversion of L-3,4-dihydroxyphenylalanine (L-DOPA) to dopamine. Patients with Parkinson's disease often receive treatment

with carbidopa–levodopa, a combination of the decarboxylase inhibitor carbidopa and L-DOPA. By blocking peripheral conversion of L-DOPA to dopamine in the periphery, more L-DOPA penetrates the blood–brain barrier. The same rationale exists for administering carbidopa along with 5-HTP. In a recent study of healthy volunteers, the addition of carbidopa resulted in a 14-fold increase in 5-HTP plasma levels (Gijsman et al., 2002). Efficacy studies have been conducted both with and without the addition of a peripheral decarboxylase inhibitor (PDI). However, there seems to be no consensus as to whether the addition increases the effect of 5-HTP (Zmilacher et al., 1988).

### 4.3. Commercial availability of 5-hydroxytryptophan

5-HTP is extracted from the *G. simplicifolia* plant of West Africa. It is typically available as the L-enantiomer, where most of the biological activity resides (Penn et al., 1977). It is usually sold as a crude extract of the plant or in 25, 50, or 100 mg pills. 5-HTP is available in Europe under the brand names oxitriptan and Ro-0783/B. In the United States, it is commercially available under the Dietary Supplement Health and Education Act of 1994. As a result, it is exempted from prior Food and Drug Administration (FDA) approval (in contrast to prescription pharmaceuticals) and is sold directly to the public, in health food stores, and other outlets, without prescription.

#### 4.4. Safety issues regarding 5-hydroxytryptophan

#### 4.4.1. Common adverse effects

The most common adverse effects of 5-HTP are gastrointestinal (GI) and include nausea, vomiting, and diarrhea. Less commonly, headache, insomnia, and palpi-

E.H. Turner et al. / Pharmacology & Therapeutics xx (2005) xxx-xxx

tations can occur. A study comparing 5-HTP to 5-HTP plus a peripheral decarboxylase inhibitor (PDI) found that GI side effects were dose dependent and that they occurred more frequently in patients receiving 5-HTP alone. This may be due to peripheral conversion of 5-HTP to serotonin, which increases gut motility. Such conversion is blocked by PDIs. In either case, GI effects are usually moderate and often lessen or disappear once a steady dosage is achieved. Intravenous administration of 200 to 300 mg of 5-HTP can induce confusion, memory impairment, and symptoms of behavioral activation (primarily anxiety). These effects are generally much more rare with oral doses, particularly at lower doses (reviewed by Byerley et al., 1987).

### 4.4.2. Eosinophilia myalgia syndrome

In 1989 and 1990, ingestion of contaminated L-tryptophan caused an epidemic of eosinophilia myalgia syndrome (EMS) that affected over 1500 people and caused at least 38 deaths (FDA, 1998). The FDA subsequently banned the sale of over-the-counter tryptophan. These cases sparked fears that 5-HTP might also cause EMS. However, as of August 1998, the FDA reported that only 10 cases of EMS possibly associated with 5-HTP had been documented worldwide, none resulting in death (FDA, 1998). No new cases of EMS have since been reported, and subsequent authors have noted that none of these cases has been definitively linked to 5-HTP, despite 20 years of use (Das et al., 2004).

In 1 of the reported cases, a high-performance liquid chromatography (HPLC) peak was detected and referred to as Peak X; the chemical structure of this contaminant was found to be similar to 2 case-implicated contaminants from L-tryptophan shown to cause EMS (Michelson et al., 1994) and was further identified as tryptophan-4,5-dione, a putative neurotoxin (Klarskov et al., 1999). In a 1998 study, 6 commercial preparations of 5-HTP were found to contain this impurity, but at levels between 1/7 and 1/34 of that observed in a case-implicated batch (Williamson et al., 1998). However, a recent review of the safety of 5-HTP criticized the methods of these studies, as well as the possibility of tryptophan-4,5-dione existing as a stable impurity in over-the-counter formulations of 5-HTP (Das et al., 2004).

### 4.4.3. Serotonin syndrome

4.4.3.1. Animal data. At dosages of less than 50 mg/kg/ day, there appear to be no toxicities associated with 5-HTP administration (Chaouloff, 1993; Gainetdinov et al., 1999; Semont et al., 2000). However, as discussed in Section 3.1 ("Preclinical evidence for efficacy of 5-hydroxytryptophan"), the administration of 5-HTP to rodents at dosages of 100–200 mg/kg induces serotonin syndrome.

In rodents, this syndrome is characterized by hypolocomotion, head twitch, forepaw treading, tremors, hindlimb abduction, flat body posture or hunched back, cyanosis, and hyperthermia. Specifically, in rats, 100 mg/kg of 5-HTP increases rectal temperatures to more than 40 °C. At this dose, rats begin to show abnormal behavior and fever as early as 15 min after the drug injection, and all of the rats die between 75 and 90 min after drug administration (Nisijima et al., 2000, 2001). Hirai et al. treated Sprague–Dawley and Wistar rats (reportedly a rat strain that is most sensitive to 5-HTP) and observed lethal damage in the kidneys. The authors note that the difference of  $LD_{50}$  in rats depended on differences in the rates of serotonin formation and 5-HTP degradation in the kidneys (Hirai and Nakajima, 1979).

One paper describes 5-HTP toxicosis in dogs (Gwaltney-Brant et al., 2000). Neurological and GI signs included seizures, depression, tremors, hyperesthesia, ataxia, vomiting or diarrhea, signs of abdominal pain, and hypersalivation. The doses of 5-HTP ingested ranged from 2.5 to 573 mg/kg—the minimum toxic dose reported was 23.6 mg/kg.

4.4.3.2. Human data. In humans, serotonin syndrome is characterized by hypertension, hyperthermia, flushing, hyperreflexia, dizziness, disorientation, and myoclonus (Sternbach, 1991). It is a theoretical possibility with any drug that affects the serotonin system, including SSRIs and tricyclic antidepressants (Lane & Baldwin, 1997). Cases of serotonin syndrome have been reported in patients taking Ltryptophan and fluoxetine together (Lane & Baldwin, 1997) and in patients switching from 1 SSRI to another (Mills, 1995).

To our knowledge, however, serotonin syndrome has not been reported in humans in association with 5-HTP, either as monotherapy or in combination with other medications. Regarding the combination of 5-HTP with SSRIs, we know of only 1 relevant study (Meltzer et al., 1997). Single doses of 5-HTP were administered to 16 patients taking (multiple doses of) fluoxetine, none of whom manifested signs or symptoms of serotonin syndrome. In the same study, single doses of 5-HTP were administered to 14 patients taking tricyclic antidepressants (which inhibit serotonin re-uptake to varying degrees). Again, none of these patients showed evidence of serotonin syndrome.

In a multiple-dose study of 26 patients, 5-HTP was used to augment clomipramine, a potent inhibitor of serotonin reuptake. There were no signs of serotonin syndrome or other serious adverse events (Nardini et al., 1983). In addition, trials with patients taking 5-HTP together with MAOIs, a class of antidepressants notorious for its many drug interactions, did not indicate any side effects attributable to serotonin syndrome (Alino et al., 1976; Kline & Sacks, 1980; Nicolodi & Sicuteri, 1996). Finally, 5-HTP has been given in combination with tryptophan, with no signs of serotonin syndrome (Quadbeck et al., 1984). Taken together, these safety findings are encouraging; however, in view of the small numbers of patients exposed in these studies, these findings must be regarded as preliminary. According to the E.H. Turner et al. / Pharmacology & Therapeutics xx (2005) xxx-xxx

Rule of Three (Hanley & Lippman-Hand, 1983), the observation of zero cases of serotonin syndrome among the ~870 patients exposed to 5-HTP means that the upper end of the 95% confidence interval for the true rate of serotonin syndrome with 5-HTP could still be as high as 3/n=3/870=0.34%.

When serotonin syndrome does develop, symptoms often appear within 2 hr of increasing the dose of a serotonergic drug (Mills, 1995). Serious complications can rarely occur and, in extreme cases, deaths have been attributed to serotonin syndrome (Mills, 1995). However, symptoms of serotonin syndrome, even at mild levels, can now be sensitively monitored using the Serotonin Syndrome Scale (SSS; Hegerl et al., 1998), and serotonin syndrome is often a self-limited condition: 70% of cases show complete resolution within 24 hr after discontinuation of serotonergic drugs (Mills, 1995).

### 5. Future directions

Unfortunately, because 5-HTP is a dietary supplement and not a prescription pharmaceutical, there is comparatively little financial incentive for extensive clinical research as to its efficacy and safety for depression. However, in view of (1) the clear role of serotonin in depression, (2) 5-HTP's obvious role in serotonin synthesis, and (3) the number of factors biochemically "upstream" from 5-HTP that are subject to dysregulation, we believe that 5-HTP supplementation deserves to be reconsidered as a possible significant addition to the antidepressant armamentarium. However, at the present time, we believe that it is premature to recommend its widespread clinical use. Instead, we recommend further clinical trials to address outstanding questions regarding its efficacy and safety. In the meantime, because it is clear that patients will take 5-HTP either with or without medical supervision, we would urge that patients, to the extent possible, do so under supervision. And we would urge physicians to be attentive to the safety issues described in this paper. Finally, with regard to 5-HTP's efficacy, we would recommend that physicians adopt an attitude balancing open-mindedness with healthy skepticism.

### Acknowledgment

The authors would like to thank Cory Stenzel for his help in creating the figures for this manuscript.

### References

Alino, J. J., Gutierrez, J. L., & Iglesias, M. L. (1976). 5-Hydroxytryptophan (5-HTP) and a MAOI (nialamide) in the treatment of depressions. A double-blind controlled study. *Int Pharmacopsychiatry* 11, 8–15.

- Angst, J., Woggon, B., & Schoepf, J. (1977). The treatment of depression with L-5-hydroxytryptophan versus imipramine. Results of two open and one double-blind study. *Arch Psychiatr Nervenkr 224*, 175–186.
- Arango, V., Huang, Y. Y., Underwood, M. D., & Mann, J. J. (2003). Genetics of the serotonergic system in suicidal behavior. J Psychiatr Res 37, 375–386.
- Babcock, T. A., & Carlin, J. M. (2000). Transcriptional activation of indoleamine dioxygenase by interleukin 1 and tumor necrosis factor alpha in interferon-treated epithelial cells. *Cytokine 12*, 588–594.
- Barlet, P., & Pailard, P. (1973). Etude clinique du 5-hydroxytryptophane dans les etats depressifs du troisieme age. Cah Med Lyon 50, 1901–1985.
- Birdsall, T. C. (1998). 5-Hydroxytryptophan: a clinically-effective serotonin precursor. Altern Med Rev 3, 271–280.
- Boadle-Biber, M. C. (1993). Regulation of serotonin synthesis. Prog Biophys Mol Biol 60, 1–15.
- Bonaccorso, S., Marino, V., Puzella, A., Pasquini, M., Biondi, M., Artini, M., et al. (2002). Increased depressive ratings in patients with hepatitis C receiving interferon-alpha-based immunotherapy are related to interferon-alpha-induced changes in the serotonergic system. J Clin Psychopharmacol 22, 86–90.
- Brodie, H., Sack, R., & Siever, L. (1973). Clinical studies of L-5hydroxytryptophan in depression. In J. Barchas, & E. Usdin (Eds.), *Serotonin and Behavior* (pp. 549–559). New York: Academic Press.
- Byerley, W. F., Judd, L. L., Reimherr, F. W., & Grosser, B. I. (1987). 5-Hydroxytryptophan: a review of its antidepressant efficacy and adverse effects. *J Clin Psychopharmacol* 7, 127–137.
- Calderon-Guzman, D., Hernandez-Islas, J. L., Espitia-Vazquez, I., Barragan-Mejia, G., Hernandez-Garcia, E., Santamaria-del Angel, D., et al. (2004). Pyridoxine, regardless of serotonin levels, increases production of 5-hydroxytryptophan in rat brain. *Arch Med Res* 35, 271–274.
- Capuron, L., Neurauter, G., Musselman, D. L., Lawson, D. H., Nemeroff, C. B., Fuchs, D., et al. (2003). Interferon-alpha-induced changes in tryptophan metabolism. Relationship to depression and paroxetine treatment. *Biol Psychiatry* 54, 906–914.
- Carboni, E., Cadoni, C., Tanda, G. L., & Di Chiara, G. (1989). Calciumdependent, tetrodotoxin-sensitive stimulation of cortical serotonin release after a tryptophan load. J Neurochem 53, 976–978.
- Carlin, J. M., Borden, E. C., Sondel, P. M., & Byrne, G. I. (1989). Interferon-induced indoleamine 2,3-dioxygenase activity in human mononuclear phagocytes. *J Leukoc Biol* 45, 29–34.
- Casal, J. A., Corzo, M. D., Perez, L. F., Alvarez, J. A., Aldegunde, M., & Tutor, J. C. (2000). Pharmacological modification of the serotonergic transmitter system and beta-*N*-acetylhexosaminidase activity in rats. *Life Sci 67*, 2369–2374.
- Chaouloff, F. (1993). Effects of tianeptine on 5-HTP- and dextrofenfluramine-induced hypophagia in the rat. *Pharmacol Biochem Behav 44*, 989–992.
- Coppen, A., Eccleston, E. G., & Peet, M. (1973). Total and free tryptophan concentration in the plasma of depressive patients. *Lancet* 2, 60–63.
- Cowen, P. J., Parry-Billings, M., & Newsholme, E. A. (1989). Decreased plasma tryptophan levels in major depression. J Affect Disord 16, 27–31.
- Das, Y. T., Bagchi, M., Bagchi, D., & Preuss, H. G. (2004). Safety of 5-hydroxy-L-tryptophan. *Toxicol Lett* 150, 111–122.
- Delgado, P. L., Charney, D. S., Price, L. H., Aghajanian, G. K., Landis, H., & Heninger, G. R. (1990). Serotonin function and the mechanism of antidepressant action. Reversal of antidepressant-induced remission by rapid depletion of plasma tryptophan. *Arch Gen Psychiatry* 47, 411–418.
- Dingman, S., Hurlburt, L., & Branch, C. (2004a). Acute no-effect dose for in ova exposure to C3F7 tagged 5-hydroxytryptophan, a novel probe for investigating neural development. *Mol Imaging Biol* 6, 12–16.
- Dingman, S., Nash, L., Hogan, J., & Branch, C. (2004b). T-maze performance after developmental exposure to 19F tagged 5-HTP in chicks. *Percept Mot Skills 99*, 793–798.

- Ellis, J. M., & Pamplin, J. (1999). Vitamin B6 Therapy. New York: Avery. FDA (1998). Impurities Confirmed in Dietary Supplement 5-Hydroxy-L-
- *Tryptophan.* USA: Food and Drug Administration. Fujiwara, J., & Otsuki, S. (1973). Subtype of affective psychoses classified
- by response on amineprecursors and monoamine metabolism. J Oral Pathol 2, 93–100.
- Gainetdinov, R. R., Wetsel, W. C., Jones, S. R., Levin, E. D., Jaber, M., & Caron, M. G. (1999). Role of serotonin in the paradoxical calming effect of psychostimulants on hyperactivity. *Science 283*, 397–401.
- Gessa, G. L., Biggio, G., Fadda, F., Corsini, G. U., & Tagliamonte, A. (1974). Effect of the oral administration of tryptophan-free amino acid mixtures on serum tryptophan, brain tryptophan and serotonin metabolism. *J Neurochem* 22, 869–870.
- Gijsman, H. J., van Gerven, J. M., de Kam, M. L., Schoemaker, R. C., Pieters, M. S., Weemaes, M., et al. (2002). Placebocontrolled comparison of three dose-regimens of 5-hydroxytryptophan challenge test in healthy volunteers. *J Clin Psychopharmacol* 22, 183–189.
- Grahame-Smith, D. G. (1971). Studies in vivo on the relationship between brain tryptophan, brain 5-HT synthesis and hyperactivity in rats treated with a monoamine oxidase inhibitor and L-tryptophan. *J Neurochem 18*, 1053–1066.
- Green, A. R., Aronson, J. K., Curzon, G., & Woods, H. F. (1980). Metabolism of an oral tryptophan load: I. Effects of dose and pretreatment with tryptophan. Br J Clin Pharmacol 10, 603–610.
- Gwaltney-Brant, S. M., Albretsen, J. C., & Khan, S. A. (2000). 5-Hydroxytryptophan toxicosis in dogs: 21 cases (1989–1999). J Am Vet Med Assoc 216, 1937–1940.
- Hanley, J. A., & Lippman-Hand, A. (1983). If nothing goes wrong, is everything all right? Interpreting zero numerators. JAMA 249, 1743–1745.
- Hartvig, P., Lindner, K. J., Tedroff, J., Andersson, Y., Bjurling, P., & Langstrom, B. (1992). Brain kinetics of 11 C-labelled L-tryptophan and 5-hydroxy-L-tryptophan in the rhesus monkey. A study using positron emission tomography. *J Neural Transm Gen Sect 88*, 1–10.
- Harvey, M., Shink, E., Tremblay, M., Gagne, B., Raymond, C., Labbe, M., et al. (2004). Support for the involvement of TPH2 gene in affective disorders. *Mol Psychiatry* 9, 980–981.
- Hauser, P., Khosla, J., Aurora, H., Laurin, J., Kling, M. A., Hill, J., et al. (2002). A prospective study of the incidence and open-label treatment of interferon-induced major depressive disorder in patients with hepatitis C. *Mol Psychiatry* 7, 942–947.
- Hegerl, U., Bottlender, R., Gallinat, J., Kuss, H. J., Ackenheil, M., & Moller, H. J. (1998). The serotonin syndrome scale: first results on validity. *Eur Arch Psychiatry Clin Neurosci 248*, 96–103.
- Heyes, M. P., Saito, K., & Markey, S. P. (1992). Human macrophages convert L-tryptophan into the neurotoxin quinolinic acid. *Biochem J* 283(Pt 3), 633-635.
- Hirai, M., & Nakajima, T. (1979). Biochemical studies on the mechanism of difference in the renal toxicity of 5-hydroxy-L-tryptophan between Sprague Dawley and Wistar rats. J Biochem (Tokyo) 86, 907–913.
- Hvas, A. M., Juul, S., Bech, P., & Nexo, E. (2004). Vitamin B6 level is associated with symptoms of depression. *Psychother Psychosom* 73, 340–343.
- Kaneko, M., Kumashiro, H., Takahashi, Y., & Hoshino, Y. (1979). L-5HTP treatment and serum 5-HT level after L-5-HTP loading on depressed patients. *Neuropsychobiology* 5, 232–240.
- Khan, A., Khan, S. R., Walens, G., Kolts, R., & Giller, E. L. (2003). Frequency of positive studies among fixed and flexible dose antidepressant clinical trials: an analysis of the food and drug administration summary basis of approval reports. *Neuropsychopharmacology 28*, 552–557 (Epub 2002 Sep 16).
- Klarskov, K., Johnson, K. L., Benson, L. M., Gleich, G. J., & Naylor, S. (1999). Eosinophilia–myalgia syndrome case-associated contaminants in commercially available 5-hydroxytryptophan. *Adv Exp Med Biol 467*, 461–468.

- Kline, N. S., & Sacks, W. (1963). Relief of depression within one day using an M.A.O. inhibitor and intravenous 5-HTP. Am J Psychiatry 120, 274–275.
- Kline, N., & Sacks, W. (1980). Treatment of depression with an mao inhibitor followed by 5-HTP—an unfinished research project. Acta Psychiatr Scand Suppl 280, 233–241.
- Kline, N. S., Sacks, W., & Simpson, G. M. (1964). Further studies on: one day treatment of depression with 5-Htp. Am J Psychiatry 121, 379–381.
- Kobayashi, T., Hasegawa, H., Kaneko, E., & Ichiyama, A. (1991). Gastrointestinal serotonin: depletion due to tetrahydrobiopterin deficiency induced by 2,4-diamino-6-hydroxypyrimidine administration. *J Pharmacol Exp Ther 256*, 773–779.
- Krieger, I. E. (1981). Acrodermatitis enteropathica and the relation to pellagra. *Med Hypotheses* 7, 539–547.
- Kuhar, M. J., Couceyro, P. R., & Lambert, P. D. (1999). Catecholamines. Philadelphia: Lippincott, Williams & Wilkins.
- Lam, R. W., Zis, A. P., Grewal, A., Delgado, P. L., Charney, D. S., & Krystal, J. H. (1996). Effects of rapid tryptophan depletion in patients with seasonal affective disorder in remission after light therapy. *Arch Gen Psychiatry* 53, 41–44.
- Lane, R., & Baldwin, D. (1997). Selective serotonin reuptake inhibitorinduced serotonin syndrome: review. J Clin Psychopharmacol 17, 208–221.
- Liu, F., Ng, T. B., & Fung, M. C. (2001). Pineal indoles stimulate the gene expression of immunomodulating cytokines. *J Neural Transm 108*, 397–405.
- Loftis, J. M., & Hauser, P. (2004). The phenomenology and treatment of interferon-induced depression. J Affect Disord 82, 175–190.
- Maes, M., Jacobs, M. P., Suy, E., Vandewoude, M., Minner, B., & Raus, J. (1990). Effects of dexamethasone on the availability of L-tryptophan and on the insulin and FFA concentrations in unipolar depressed patients. *Biol Psychiatry* 27, 854–862.
- Magnussen, I., & Nielsen-Kudsk, F. (1980). Bioavailability and related pharmacokinetics in man of orally administered L-5hydroxytryptophan in steady state. *Acta Pharmacol Toxicol (Copenh)* 46, 257–262.
- Magnussen, I., & Van Woert, M. H. (1982). Human pharmacokinetics of long term 5-hydroxytryptophan combined with decarboxylase inhibitors. *Eur J Clin Pharmacol* 23, 81–86.
- Magnussen, I., Jensen, T. S., Rand, J. H., & Van Woert, M. H. (1981). Plasma accumulation of metabolism of orally administered single dose L-5-hydroxytryptophan in man. *Acta Pharmacol Toxicol (Copenh)* 49, 184–189.
- Matussek, N., Angst, J., Benkert, O., Gmur, M., Papousek, M., Ruther, E., et al. (1974). The effect of L-5-hydroxytryptophan alone and in combination with a decarboxylase inhibitor (Ro-4-4602) in depressive patients. *Adv Biochem Psychopharmacol 11*, 399–404.
- McCarty, M. F. (2000). High-dose pyridoxine as an 'anti-stress' strategy. *Med Hypotheses 54*, 803–807.
- Meltzer, H., Bastani, B., Jayathilake, K., & Maes, M. (1997). Fluoxetine, but not tricyclic antidepressants, potentiates the 5-hydroxytryptophanmediated increase in plasma cortisol and prolactin secretion in subjects with major depression or with obsessive compulsive disorder. *Neuropsychopharmacology* 17, 1–11.
- Mendlewicz, J., & Youdim, M. B. (1980). Antidepressant potentiation of 5-hydroxytryptophan by L-deprenil in affective illness. J Affect Disord 2, 137–146.
- Menkes, D. B., & MacDonald, J. A. (2000). Interferons, serotonin and neurotoxicity. *Psychol Med* 30, 259–268.
- Michelson, D., Page, S. W., Casey, R., Trucksess, M. W., Love, L. A., Milstien, S., et al. (1994). An eosinophilia–myalgia syndrome related disorder associated with exposure to L-5-hydroxytryptophan. J Rheumatol 21, 2261–2265.
- Mills, K. C. (1995). Serotonin syndrome. Am Fam Phys 52, 1475-1482.
- Musselman, D. L., Lawson, D. H., Gumnick, J. F., Manatunga, A. K., Penna, S., Goodkin, R. S., et al. (2001). Paroxetine for the prevention of

depression induced by high-dose interferon alfa. N Engl J Med 344, 961-966.

- Myint, A. M., & Kim, Y. K. (2003). Cytokine-serotonin interaction through IDO: a neurodegeneration hypothesis of depression. *Med Hypotheses* 61, 519–525.
- Nakajima, T., Kudo, Y., & Kaneko, Z. (1978). Clinical evaluation of 5-hydroxy-L-tryptophan as an antidepressant drug. *Folia Psychiatr Neurol Jpn 32*, 223–230.
- Nardini, M., De Stefano, R., Iannuccelli, M., Borghesi, R., & Battistini, N. (1983). Treatment of depression with L-5-hydroxytryptophan combined with chlorimipramine, a double-blind study. *Int J Clin Pharmacol Res* 3, 239–250.
- Neumeister, A. (2003). Tryptophan depletion, serotonin, and depression: where do we stand? *Psychopharmacol Bull* 37, 99–115.
- Neumeister, A., Turner, E. H., Matthews, J. R., Postolache, T. T., Barnett, R. L., Rauh, M., et al. (1998). Effects of tryptophan depletion vs. catecholamine depletion in patients with seasonal affective disorder in remission with light therapy. *Arch Gen Psychiatry* 55, 524–530.
- Nicolodi, M., & Sicuteri, F. (1996). Fibromyalgia and migraine, two faces of the same mechanism. Serotonin as the common clue for pathogenesis and therapy. *Adv Exp Med Biol 398*, 373–379.
- Nisijima, K., Yoshino, T., & Ishiguro, T. (2000). Risperidone counteracts lethality in an animal model of the serotonin syndrome. *Psychopharmacology (Berl)* 150, 9–14.
- Nisijima, K., Yoshino, T., Yui, K., & Katoh, S. (2001). Potent serotonin (5-HT)(2A) receptor antagonists completely prevent the development of hyperthermia in an animal model of the 5-HT syndrome. *Brain Res 890*, 23–31.
- Nolen, W. A., van de Putte, J. J., Dijken, W. A., & Kamp, J. S. (1985). L-5HTP in depression resistant to re-uptake inhibitors. An open comparative study with tranyleypromine. *Br J Psychiatry 147*, 16–22.
- Nolen, W. A., van de Putte, J. J., Dijken, W. A., Kamp, J. S., Blansjaar, B. A., Kramer, H. J., et al. (1988). Treatment strategy in depression: II. MAO inhibitors in depression resistant to cyclic antidepressants: two controlled crossover studies with translycypromine versus L-5-hydroxy-tryptophan and nomifensine. *Acta Psychiatr Scand* 78, 676–683.
- O'Neil, M. F., & Moore, N. A. (2003). Animal models of depression: are there any? *Hum Psychopharmacol* 18, 239–254.
- Penn, P. E., McBride, W. J., Hingtgen, J. N., & Aprison, M. H. (1977). Differential uptake, metabolism and behavioral effects of the D and L isomers of 5-hydroxytryptophan. *Pharmacol Biochem Behav* 7, 515–518.
- Poldinger, W., Calanchini, B., & Schwarz, W. (1991). A functionaldimensional approach to depression: serotonin deficiency as a target syndrome in a comparison of 5-hydroxytryptophan and fluvoxamine. *Psychopathology* 24, 53–81.
- Porter, R. J., Gallagher, P., Watson, S., & Young, A. H. (2004). Corticosteroid-serotonin interactions in depression: a review of the human evidence. *Psychopharmacology (Berl)* 173, 1–17 (Epub 2004 Mar 9).
- Preisig, M., Ferrero, F., & Malafosse, A. (2005). Monoamine oxidase a and tryptophan hydroxylase gene polymorphisms: are they associated with bipolar disorder? *Am J Pharmacogenomics* 5, 45–52.
- Quadbeck, H., Lehmann, E., & Tegeler, J. (1984). Comparison of the antidepressant action of tryptophan, tryptophan/5-hydroxytryptophan combination and nomifensine. *Neuropsychobiology 11*, 111–115.
- Reibring, L., Agren, H., Hartvig, P., Tedroff, J., Lundqvist, H., Bjurling, P., et al. (1992). Uptake and utilization of [beta-11C]5-hydroxytryptophan in human brain studied by positron emission tomography. *Psychiatry Res* 45, 215–225.
- Richelson, E. (1994). Pharmacology of antidepressants—characteristics of the ideal drug. *Mayo Clin Proc* 69, 1069–1081.
- Rousseau, J. J. (1987). Effects of a levo-5-hydroxytryptophan-dihydroergocristine combination on depression and neuropsychic performance: a double-blind placebo-controlled clinical trial in elderly patients. *Clin Ther* 9, 267–272.

- Saito, K., Lackner, A., Markey, S. P., & Heyes, M. P. (1991). Cerebral cortex and lung indoleamine-2,3-dioxygenase activity is increased in type-D retrovirus infected macaques. *Brain Res* 540, 353–356.
- Salter, M., & Pogson, C. I. (1985). The role of tryptophan 2,3-dioxygenase in the hormonal control of tryptophan metabolism in isolated rat liver cells. Effects of glucocorticoids and experimental diabetes. *Biochem J* 229, 499–504.
- Salter, M., Hazelwood, R., Pogson, C. I., Iyer, R., Madge, D. J., Jones, H. T., et al. (1995). The effects of an inhibitor of tryptophan 2,3dioxygenase and a combined inhibitor of tryptophan 2,3-dioxygenase and 5-HT reuptake in the rat. *Neuropharmacology* 34, 217–227.
- Sano, I. (1972). L-5-Hydroxytryptophan-(L-5-HTP) therapy. Folia Psychiatr Neurol Jpn 26, 7–17.
- Schaefer, M., Schwaiger, M., Pich, M., Lieb, K., & Heinz, A. (2003). Neurotransmitter changes by interferon-alpha and therapeutic implications. *Pharmacopsychiatry* 36, S203–S206.
- Semont, A., Fache, M., Hery, F., Faudon, M., Youssouf, F., & Hery, M. (2000). Regulation of central corticosteroid receptors following shortterm activation of serotonin transmission by 5-hydroxy-L-tryptophan or fluoxetine. *J Neuroendocrinol 12*, 736–744.
- Shaw, K., Turner, J., & Del Mar, C. (2002). Are tryptophan and 5hydroxytryptophan effective treatments for depression? A meta-analysis. Aust N Z J Psychiatry 36(4), 488–491.
- Smith, R. L., & Kennedy, C. H. (2003). Increases in avoidance responding produced by REM sleep deprivation or serotonin depletion are reversed by administration of 5-hydroxytryptophan. *Behav Brain Res* 140, 81–86.
- Smith, S. A., & Pogson, C. I. (1980). The metabolism of L-tryptophan by isolated rat liver cells. Effect of albumin binding and amino acid competition on oxidatin of tryptophan by tryptophan 2,3-dioxygenase. *Biochem J 186*, 977–986.
- Stang, A., Hense, H. W., Jockel, K. H., Turner, E. H., & Tramer, M. R. (2005). Is it always unethical to use a placebo in a clinical trial? *PLoS Med 2*, e72.
- Sternbach, H. (1991). The serotonin syndrome. Am J Psychiatry 148, 705–713.
- Sun, Y. (1989). Indoleamine 2,3-dioxygenase—a new antioxidant enzyme. Mater Med Pol 21, 244–250.
- Sundin, A., Eriksson, B., Bergstrom, M., Langstrom, B., Oberg, K., & Orlefors, H. (2004). PET in the diagnosis of neuroendocrine tumors. *Ann N Y Acad Sci 1014*, 246–257.
- Swoboda, K. J., Saul, J. P., McKenna, C. E., Speller, N. B., & Hyland, K. (2003). Aromatic L-amino acid decarboxylase deficiency: overview of clinical features and outcomes. *Ann Neurol* 54(Suppl 6), S49–S55.
- Takahashi, S., Kondo, H., & Kato, N. (1975). Effect of L-5-hydroxytryptophan on brain monoamine metabolism and evaluation of its clinical effect in depressed patients. J Psychiatr Res 12, 177–187.
- Tanaka, C., Yo, Y. J., & Takaori, S. (1972). Relationship between brain monoamine levels and Sidman avoidance behavior in rats treated with tyrosine and tryptophan hydroxylase inhibitors. *Brain Res* 45, 153–164.
- Taylor, M. W., & Feng, G. S. (1991). Relationship between interferongamma, indoleamine 2,3-dioxygenase, and tryptophan catabolism. *FASEB J 5*, 2516–2522.
- Temple, R., & Ellenberg, S. S. (2000). Placebo-controlled trials and activecontrol trials in the evaluation of new treatments: Part 1. Ethical and scientific issues. *Ann Intern Med* 133, 455–463.
- Tenen, S. S. (1967). The effects of *p*-chlorophenylalanine, a serotonin depletor, on avoidance acquisition, pain sensitivity and related behavior in the rat. *Psychopharmacologia* 10, 204–219.
- Turner, E. H., & Blackwell, A. D. (2005). 5-Hydroxytryptophan plus SSRIs for interferon-induced depression: synergistic mechanisms for normalizing synaptic serotonin. J Med Hypotheses 65, 138–144.
- van Hiele, L. J. (1980). L-5-Hydroxytryptophan in depression: the first substitution therapy in psychiatry? The treatment of 99 out-patients with 'therapy-resistant' depressions. *Neuropsychobiology* 6, 230–240.
- van Praag, H. M. (1979). Central serotonin: its relation to depression vulnerability and depression prophylaxix. In J. Obiols, C. Ballus, E.

Gastpar, & J. Pujol (Eds.), *Biological Psychiatry Today* (pp. 485–498). Amsterdam: Elsevier.

- van Praag, H. M. (1984). Studies in the mechanism of action of serotonin precursors in depression. *Psychopharmacol Bull 20*, 599–602.
- van Praag, H. M., & de Haan, S. (1981). Chemoprophylaxis of depressions. An attempt to compare lithium with 5-hydroxytryptophan. Acta Psychiatr Scand Suppl 290, 191–201.
- van Praag, H. M., Korf, J., Dols, L. C., & Schut, T. (1972). A pilot study of the predictive value of the probenecid test in application of 5hydroxytryptophan as antidepressant. *Psychopharmacologia* 25, 14–21.
- Walsh, H. A., & Daya, S. (1997). Inhibition of hepatic tryptophan-2,3dioxygenase: superior potency of melatonin over serotonin. J Pineal Res 23, 20–23.
- Walsh, H. A., Daya, S., & Whiteley, C. G. (1994). Mode of inhibition of rat liver tryptophan 2,3-dioxygenase by melatonin. J Pineal Res 16, 188–192.
- Walther, D. J., Peter, J. U., Bashammakh, S., Hortnagl, H., Voits, M., Fink, H., et al. (2003). Synthesis of serotonin by a second tryptophan hydroxylase isoform. *Science 299*, 76.
- Westenberg, H. G., Gerritsen, T. W., Meijer, B. A., & van Praag, H. M. (1982). Kinetics of L-5-hydroxytryptophan in healthy subjects. *Psychiatry Res* 7, 373–385.
- Wichers, M. C., & Maes, M. (2004). The role of indolearnine 2,3dioxygenase (IDO) in the pathophysiology of interferon-alpha-induced depression. J Psychiatry Neurosci 29, 11–17.
- Williams, W. A., Shoaf, S. E., Hommer, D., Rawlings, R., & Linnoila, M. (1999). Effects of acute tryptophan depletion on plasma and cerebro-

spinal fluid tryptophan and 5-hydroxyindoleacetic acid in normal volunteers. *J Neurochem* 72, 1641–1647.

- Williamson, B. L., Klarskov, K., Tomlinson, A. J., Gleich, G. J., & Naylor, S. (1998). Problems with over-the-counter 5-hydroxy-L-tryptophan. *Nat Med* 4, 983.
- Young, S. N., Smith, S. E., Pihl, R. O., & Ervin, F. R. (1985). Tryptophan depletion causes a rapid lowering of mood in normal males. *Psychopharmacology (Berl)* 87, 173–177.
- Zarcone Jr., V. P., Berger, P. A., Brodie, K. H., Sack, R., & Barchas, J. D. (1977). The indoleamine hypothesis of depression: an overview and pilot study. *Dis Nerv Syst 38*, 646–653.
- Zhang, X., Beaulieu, J. M., Sotnikova, T. D., Gainetdinov, R. R., & Caron, M. G. (2004). Tryptophan hydroxylase-2 controls brain serotonin synthesis. *Science* 305, 217.
- Zhang, X., Gainetdinov, R. R., Beaulieu, J. M., Sotnikova, T. D., Burch, L. H., Williams, R. B., et al. (2005). Loss-of-function mutation in tryptophan hydroxylase-2 identified in unipolar major depression. *Neuron* 45(1), 11–16.
- Zill, P., Baghai, T. C., Zwanzger, P., Schule, C., Eser, D., Rupprecht, R., et al. (2004). SNP and haplotype analysis of a novel tryptophan hydroxylase isoform (TPH2) gene provide evidence for association with major depression. *Mol Psychiatry* 9, 1030–1036.
- Zmilacher, K., Battegay, R., & Gastpar, M. (1988). L-5-Hydroxytryptophan alone and in combination with a peripheral decarboxylase inhibitor in the treatment of depression. *Neuropsychobiology 20*, 28–35.